

Current Market Scenario



Fall in Indices & rises from recent lows



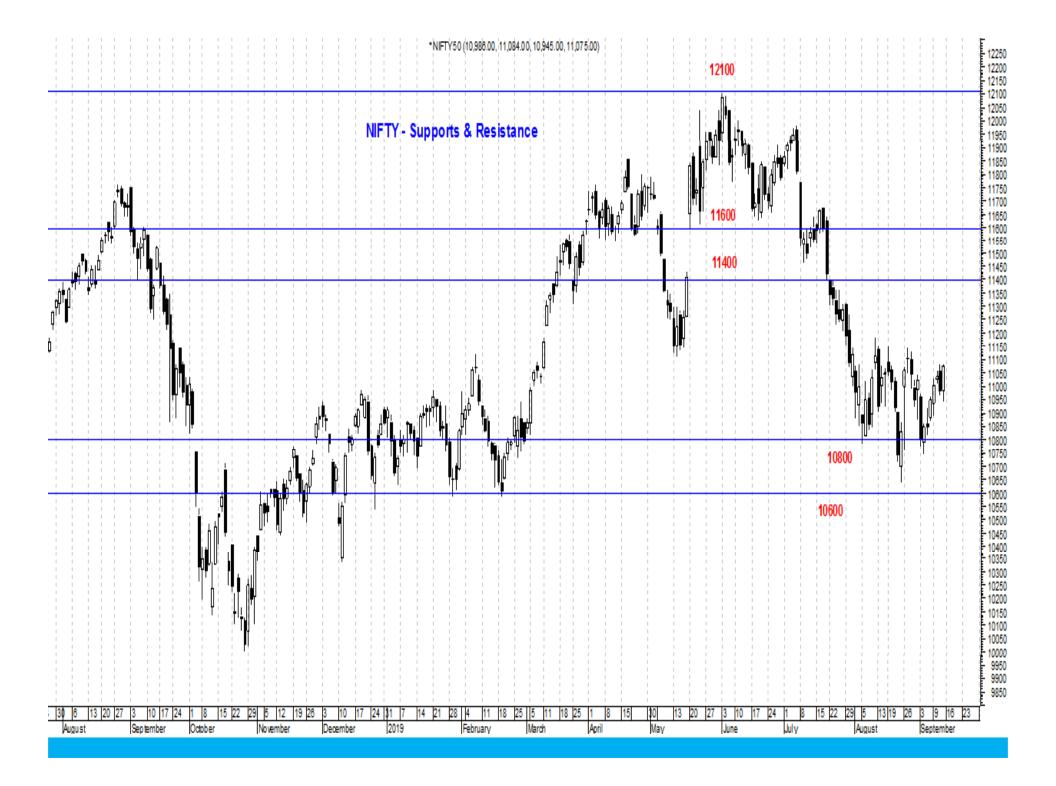
Index	Current Index	2018 high	Earlier fall from peak 2018	Recent fall from peak
Nifty	11075	11760	15%	10%
Nifty Midcap	15967	21841	28%	31%
Nifty small cap	5618	9656	41%	47%











Markets Sentiments Improve

- Mid and Small caps see pull back rally
- FII selling continues
- Steady Mutual Fund inflows
- Domestic economic data continue to disappoint
 INDEX WATCH

13, Sep	9, Aug	% Change
11,075	11,109	- 0.3
37,384	37,581	- 0.5
15,967	15,947	+ 0.1
13,013	12,699	
	13, Sep 11,075 37,384 15,967	11,075 11,109 37,384 37,581 15,967 15,947



CAPSTOCKS AND SECURITIES (INDIA) PVT. LTD.

Govt. Announces Measures To Boost Sentiment



- Roll back of enhanced surcharge for Foreign Portfolio investors
- Additional liquidity support to HFC
- Immediate recapitalisation of PSU Banks
- Quick GST refunds
- Govt. Companies to clear dues faster
- Banks will launch repo rate linked products



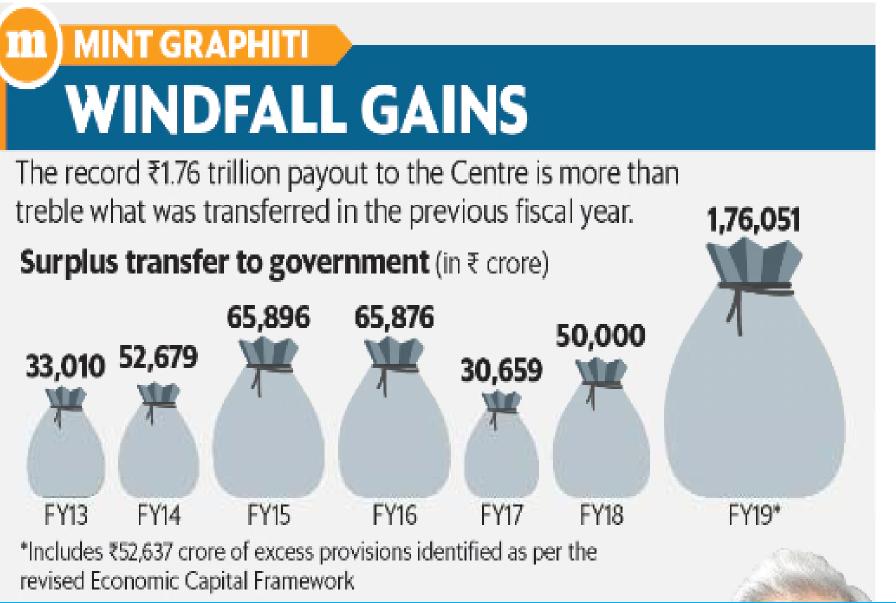
Govt. Gets Bounty Money From RBTO

- RBI to transfer 1.23 Lakh Cr. of surplus for FY19
- Additionally will transfer 52,637 Cr. of excess provisions identified by Economic Capital Framework
- Govt. Budgeted 90,000 Cr. as transfers from RBI
- Additional money of 86,000 Cr. will cushion fiscal deficit



RBI Transfer To Govt.





PSU Banks Mega Merger



NextGen PSBs

	Anchor bank	Amalgamating bank(s)		Business size*	PSB rank by size	CBS
Consolidated PSBs for strong national	Punjab National Bank			₹ 17.94 lakh cr.	2nd largest	Finacle
presence & global reach	Canara Bank	Syndicat	e Bank	₹ 15.20 lakh cr.	4th largest	iFlex
Union Bank of 82% of PSB business India		Andhra Bank Corporation Bank		₹ 14.59 lakh cr.	5th largest	Finacle
	Indian Bank	Allahabad Bank		₹ 8.08 lakh cr.	7th largest	BaNCS
56% of commercial bank business	SBI	Amalgamated earlier		₹ 52.05 lakh cr.		
	Bank of Baroda	Amalgar	nated earlier	₹ 16.13 lakh cr.		
- And the State - Delivery states	Bank		Business size*			
To strengthen	Bank of India		₹ 9.03 lakh cr.			
national presence	Central Bank of India		₹ 4.68 lakh cr.	27	335	12
To strengthen regional focus	Bank		Business size*	PSBs		PSBs
	Indian Overseas Bank		₹ 3.75 lakh cr.	2017 co		Post consolidation
	UCO Bank		₹ 3.17 lakh cr.			
	Bank of Maharashtra		₹ 2.34 lakh cr.			
	Punjab and Sind Bank		₹ 1.71 lakh cr.	* March 2019 fil		

PSU Bank Merger Impact

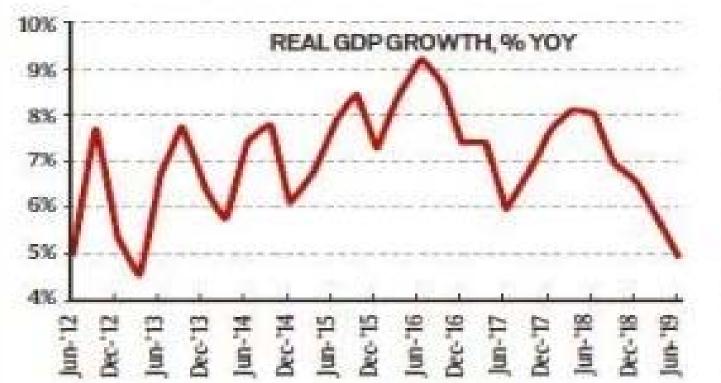


- Govt. uses recapitalisation of PSU banks for merger
- Subject banks will focus on merger process than for business improvement
- Long term positive for banks as it will rationalise cost



GDP Growth Slows Further









Sectors		Chart 2: GVA Growth Rate by Economic Activity (%)				
	QI	Q2	Q3	Q4	FY20 Q1	
Agriculture	5.1	4.9	2.8	-0.1	2	
Industry Manufacturing	9.8 12.1	6.7 6.9	7 6.4	4.2 3.1	2.7 0.6	
Services	7.1	7.3	7.2	8,4	6.9	
Total GVA at Basic Price	7.7	6.9	6.3	5.7	4.9	





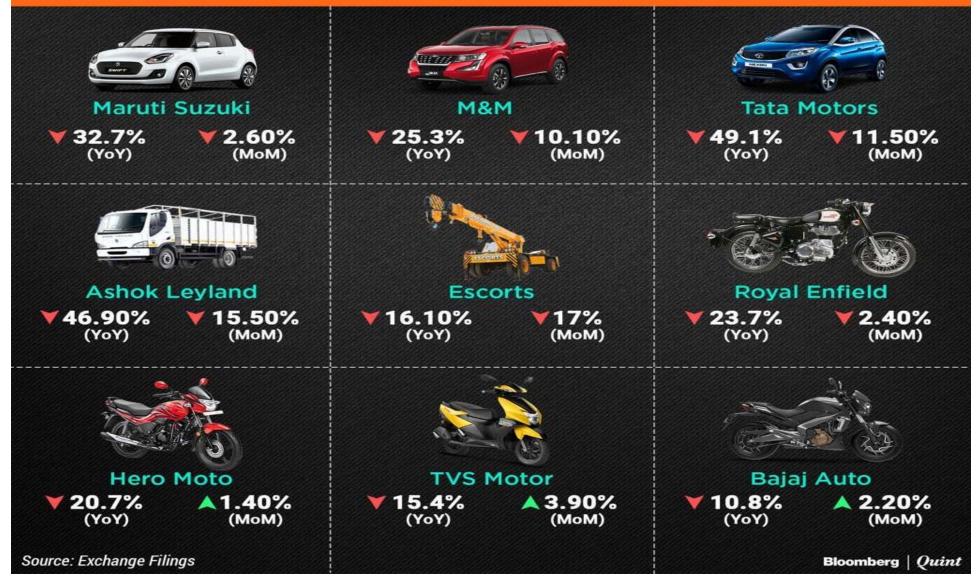


Source: Ace Equity, ICRA research

Auto Sales Nosedives



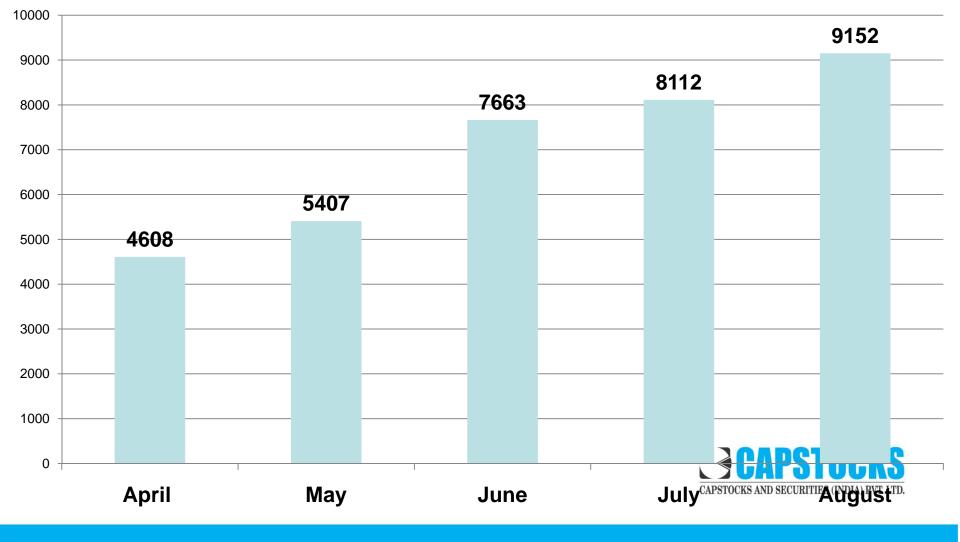
AUTO SALES SLUMP IN AUGUST



Mutual Fund Inflows Steady



Cr.



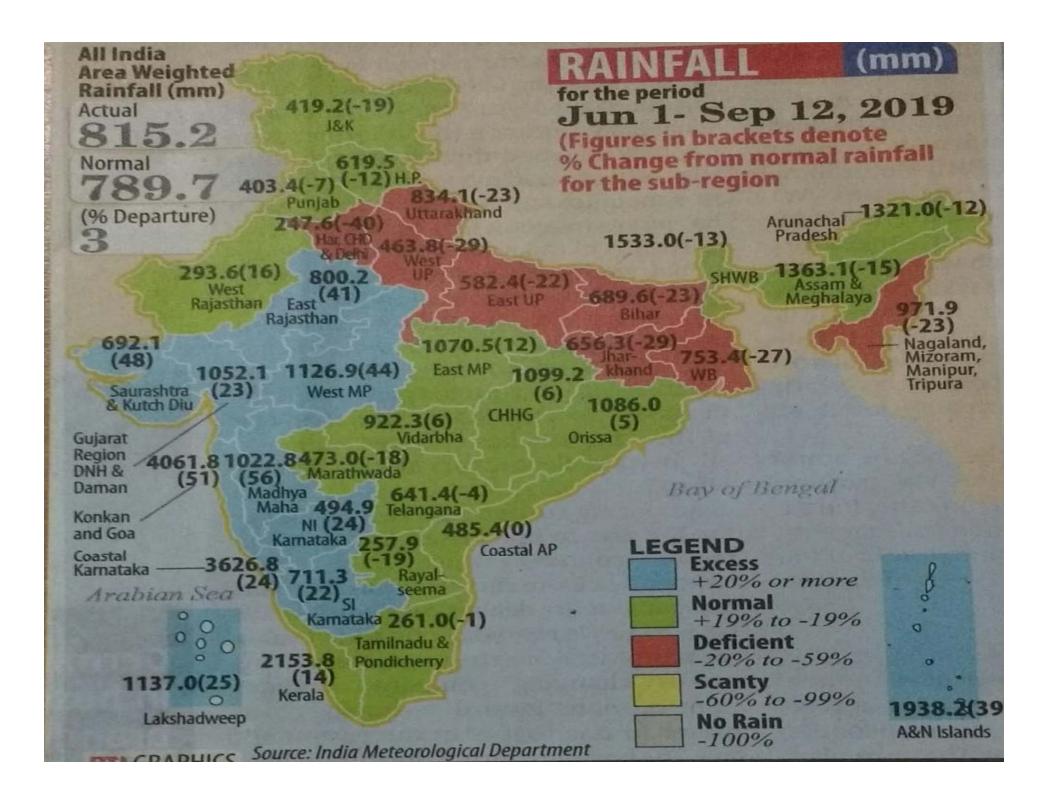
Monsoon Update



Seasonal Rainfall (in mm) from 1 June 2019 till today

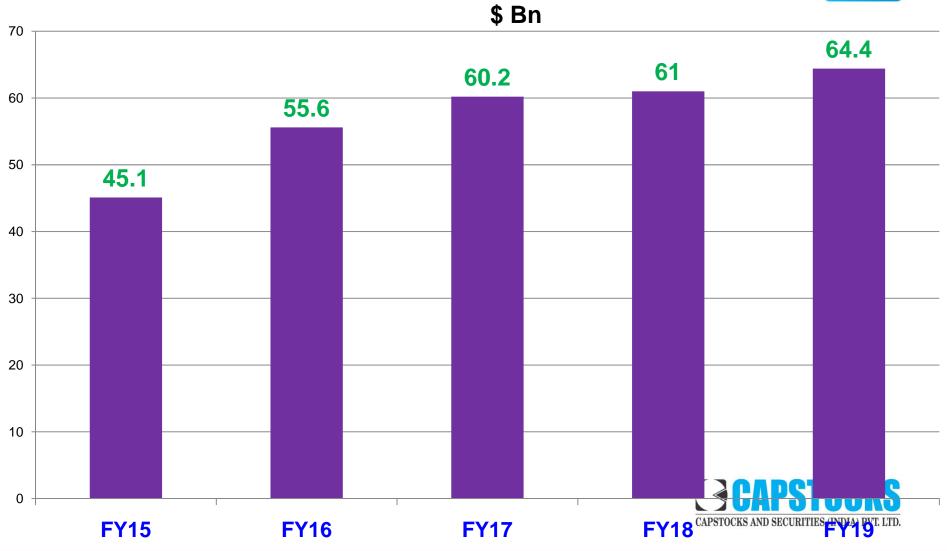
Region	Actual	Normal	% Departure from Long Period Average
EAST & NORTHEAST INDIA	994.3	1235.3	-20%
NORTHWEST INDIA	499.4	545.8	-9%
CENTRAL INDIA	1068.5	881.9	+21%
SOUTH PENINSULAR INDIA	679.9	619.7	+10%
COUNTRY AS A WHOLE	805.3	783.4	+3%





FDI Investments

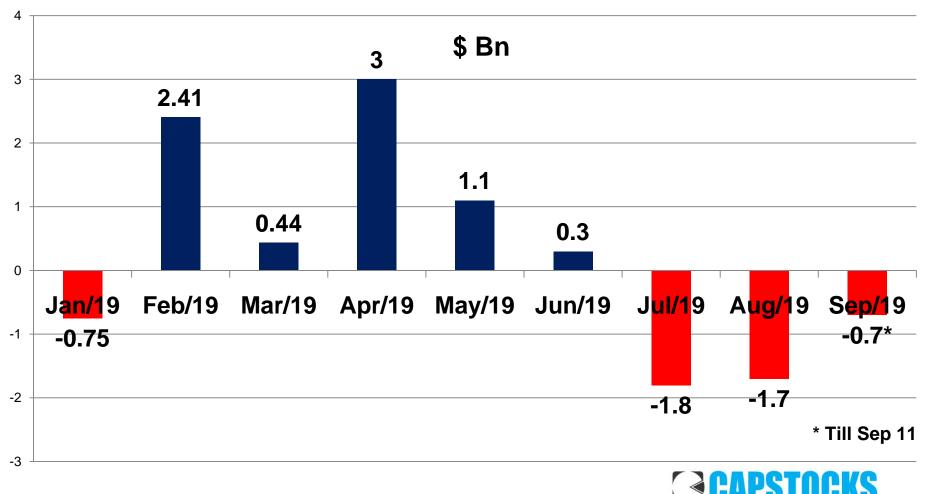




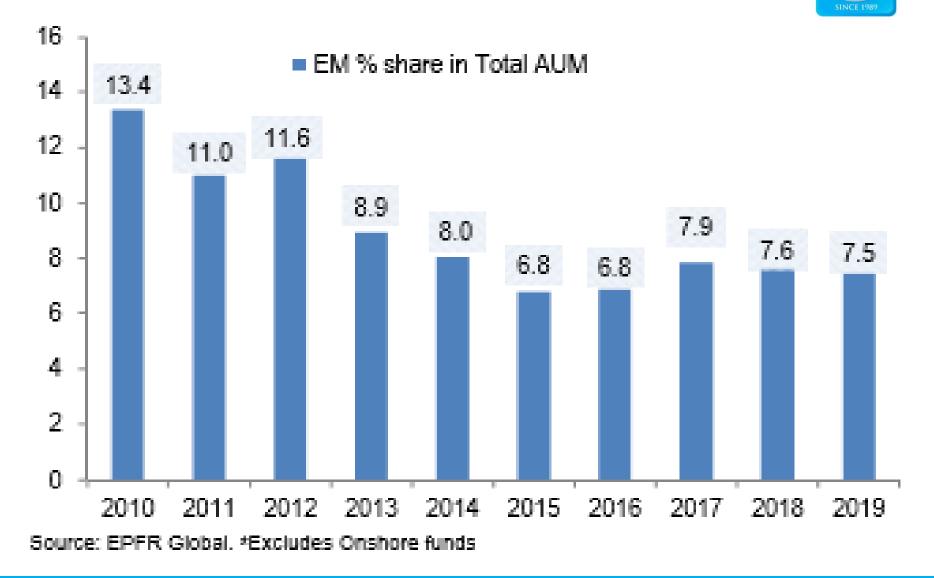
FII Action



CAPSTOCKS AND SECURITIES (INDIA) PVT. LTD.

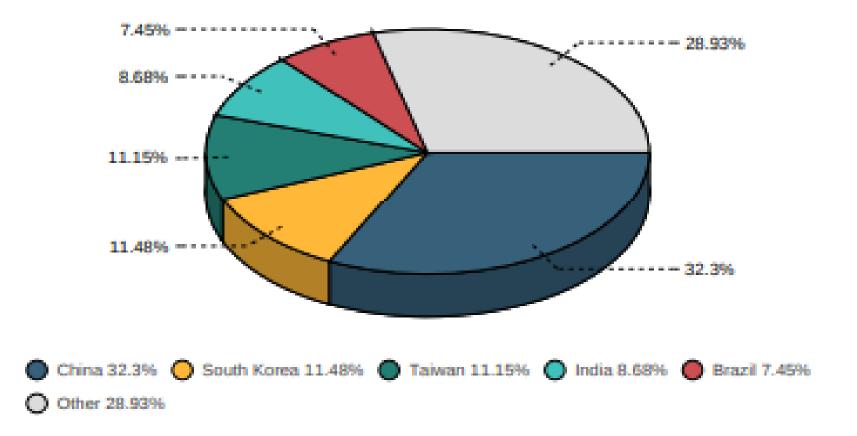


Emerging Markets Share In Global AUM





COUNTRY WEIGHTS



Events to Watch



- Govt. Action
- Trade War
- FII Activities





Thank You

