

# **Current Market Scenario**



## **Sharp Rally in Markets**

- Broad based participation
- FII turn to buyers
- V Shape recovery in US Market
- Smart bounce back in crude oil prices
  INDEX WATCH

INDEX	13, June	8, May	% Change
Nifty	9,972	9,251	7.8
Sensex	33,780	31,642	<b>6.7</b>
Nifty Midcap	14,339	12,788	12.1
BSE Small Cap	11,845	10,638	CAPSTOCKS AND SECURITIES (INDIA) PVT. L



# Global Markets Rally on Economy Opening Up

- Stock markets up on hopes of economic recovery
- Rally driven by abundant liquidity
- Foreign investors laps up high ticket domestic offerings
- Global Covid cases continue to go up



## **Global Markets YTD Return**

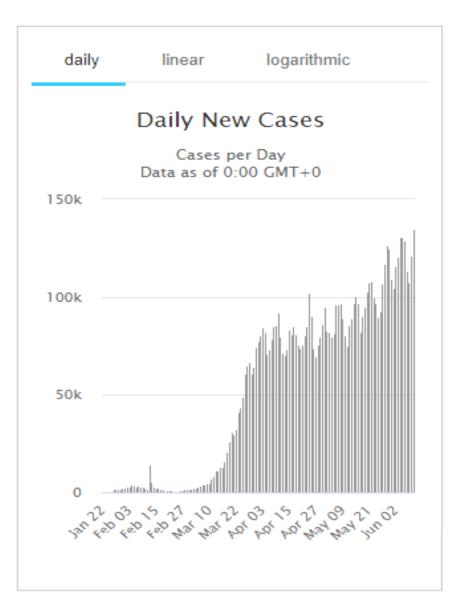


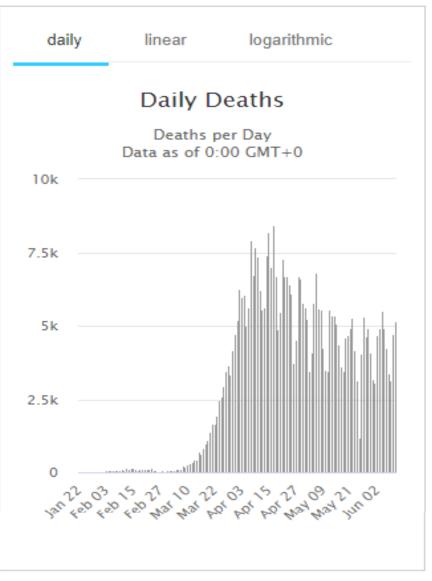
Country	% On May 8	% On June 11
US – Nasdaq	1	11
Shanghai	- 5	- 4
Korea	- 11	-1
Hong Kong	- 14	- 13
Japan – Nikkei	- 14	- 5
US – Dow	- 14	- 5
Germany	- 18	- 7
UK	- 21	- 17
France	- 23	- 17
India	- 23	-18
Brazil	- 30	- 18



# Global





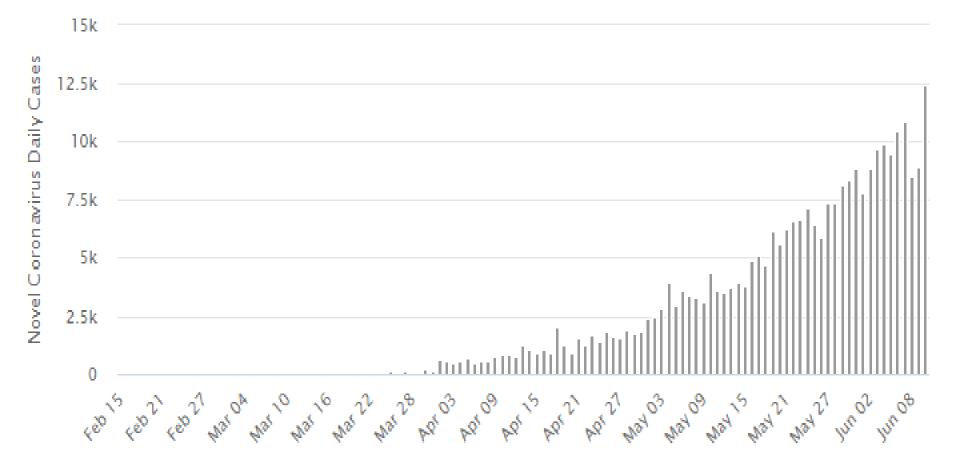


## **India Covid Daily Cases**



#### Daily New Cases

Cases per Day Data as of 0:00 GMT+0



# **Big Ticket Offerings**

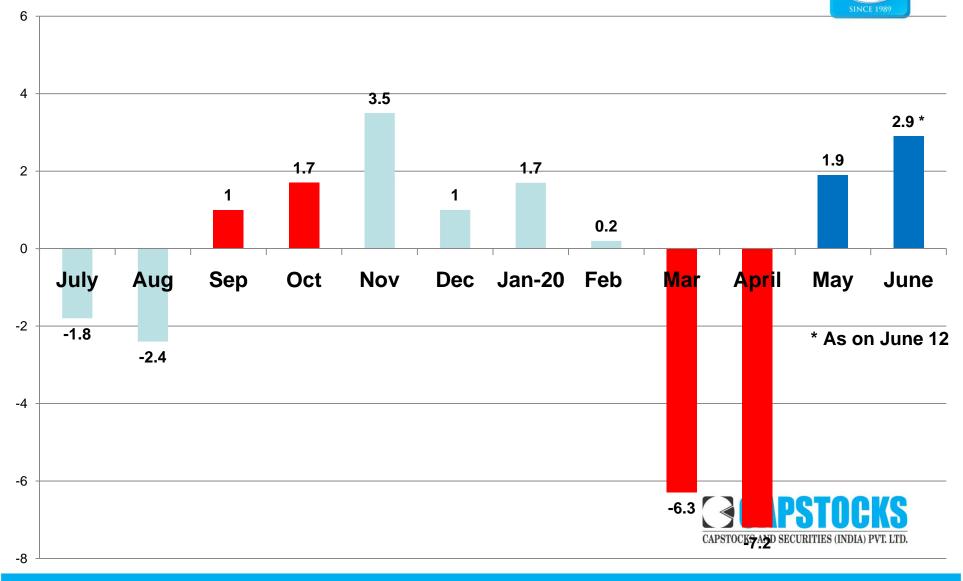


Company	\$ Bn
Hind. Unilever	3.3
Kotak Bank (QIP + Promoter)	1.9
Reliance Rights	1.7
Bharti Airtel	1.1
HDFC Life	0.4
Total	8.4



### **FPI Flows**

FIIs Flows in \$ Bn

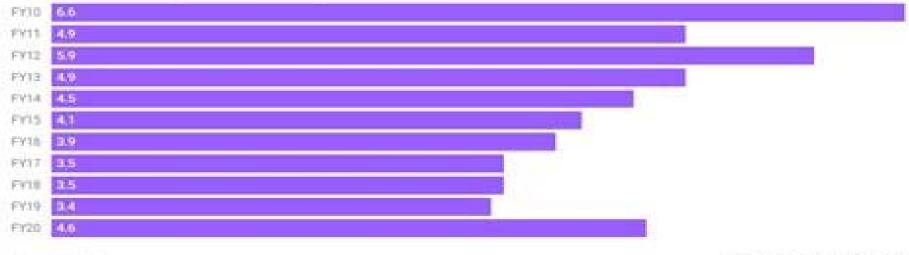


## **Worsening Domestic Macro Economy**



SOURCE: TRADINGECONOMICS.COM | MINISTRY OF STATISTICS AND PROGRAMME IMPLEMENTATION (MOSPI)

#### Fiscal Deficit (As % of GDP)



Source CGA, RSI

Bloomberg Quint

# **Normal Monsoon Expected**



- IMD expects south west monsoon to be 102% of Long Term Average
- SKYMET skipped from giving forecast

Region	Actual	Normal	% Departure from Long Period Average
EAST & NORTHEAST INDIA	99.9	103.6	-4%
NORTHWEST INDIA	23.1	16.3	+42%
CENTRAL INDIA	61.0	31.3	+95%
SOUTH PENINSULA INDIA	62.1	48.6	+28%
COUNTRY AS A WHOLE	55.8	41.6	+34%

#### Seasonal Rainfall (in mm) as on 11 June, 2020



## **Three Themes in Focus**



Themes	Sub Category	Stocks
Digital	Telecom, select IT stocks	Reliance, Bharti, TCS, HCL Tech
Pharma	API, Formulations, Domesti c and exports	Sun, Alembic, Glenmark, Granu les, Abbott
Agri	Crop protection, seeds, fertilizers	Rallis, UPL, Dhanukha Agri, Coromandal Fertilizer



# Analyst Forecast for Telecom Sector

Source. companies, wond bank, woor i, senenes estimates

#### Exhibit 11 - Sector revenues could double over FY20-25... Mobile sector revenue estimates

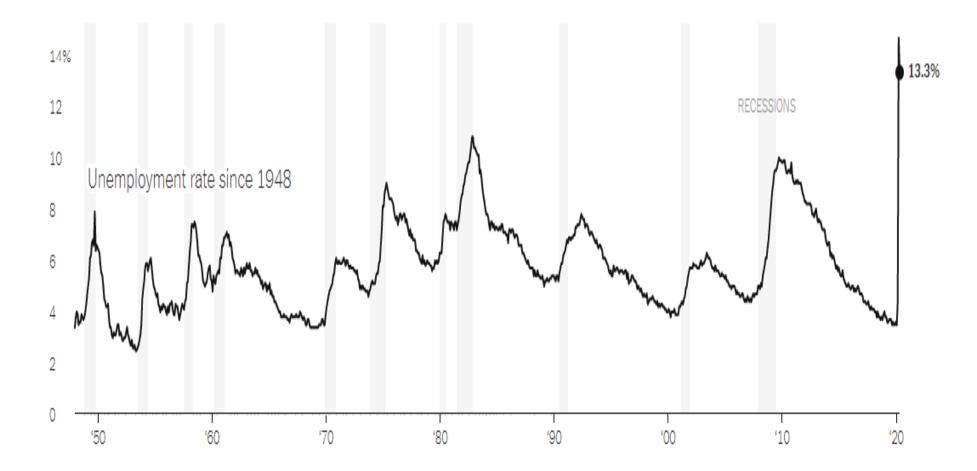
#### Exhibit 12 - ... driving doubling of sector Arpus to Rs214 Mobile sector ARPUs

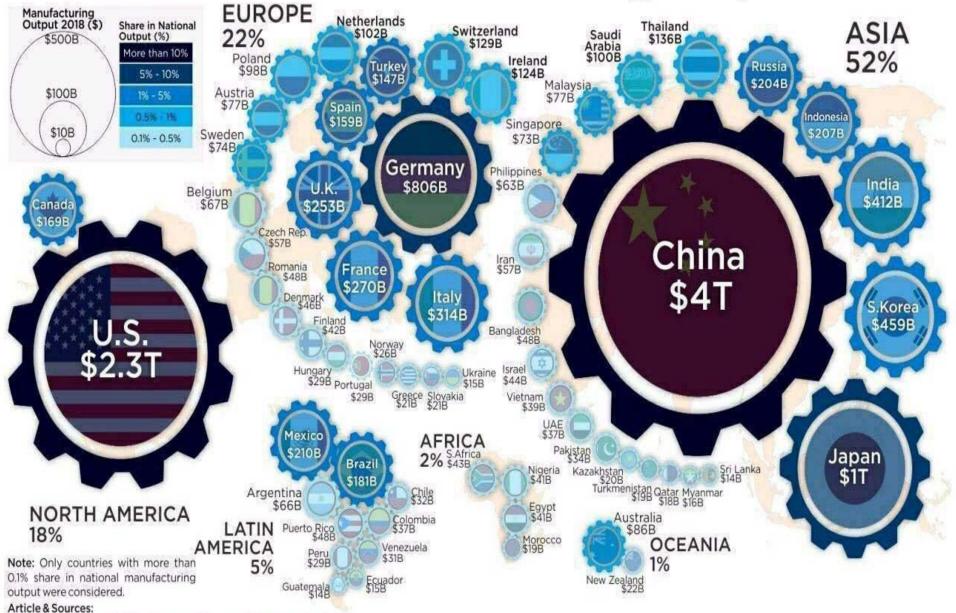


Source: TRAI, MOSPI, Jefferies estimates

Source: TRAI, Jefferies estimates

# **US** Unemployment fell to 13.3 percent in May, with a gain of 2.5 million jobs.





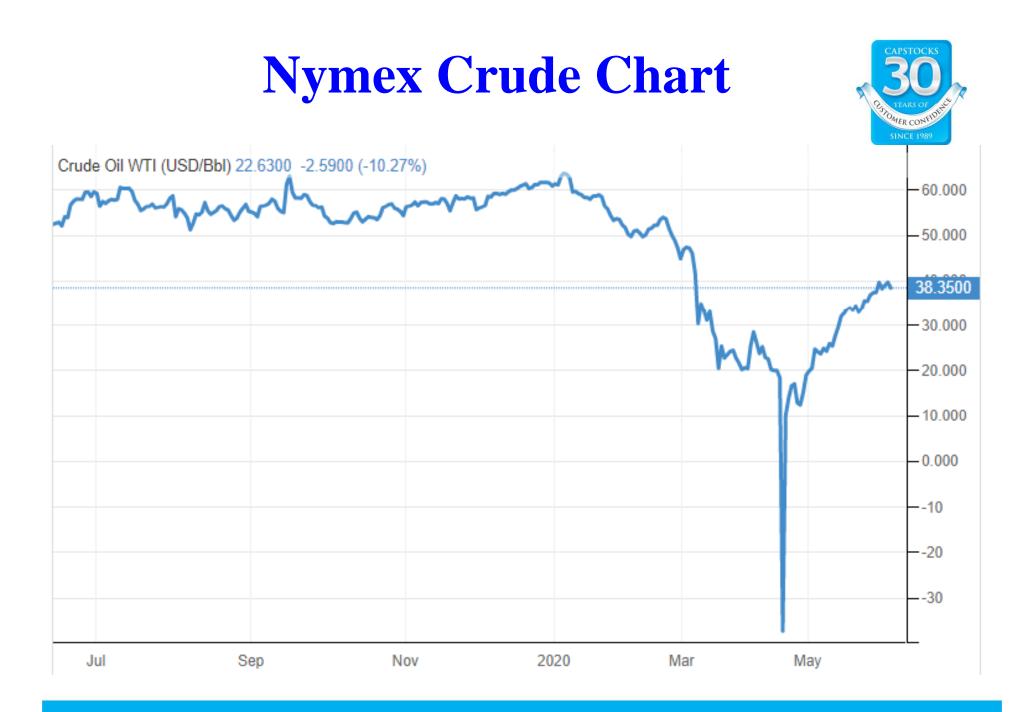
#### Map of the World's Manufacturing Output

https://howmuch.net/articles/map-worlds-manufacturing-output United Nations Statistics Division - https://unstats.un.org/

# Vocal for Local – Multi Year Chall

- To compete China in manufacturing is a herculean task
- Strong Govt. support needed
- Labour reforms are must
- Blanket import ban from China or higher import duty will only affect consumers





# Can Liquidity Alone Support the CAPSTOCKS Market

- Stock prices stand on fundamentals and liquidity
- Markets supported by liquidity alone will lead to distorted stock prices
- Without earnings support, rally will be extremely fragile
- Many times markets discounts future earnings growth in advance where many cits of them unable to do it

## **Events to Watch**



- Corona Virus status
- FII Activity





### **Thank You**

