

Current Market Scenario 17 September 2022

Indian Markets Outperforms



- Hectic activity in broader market
- FII started buying
- Volatile crude oil
- Hawkish US Fed

INDEX WATCH

INDEX	16, Sep	13, Aug	% Change
Nifty	17,530	17,698	- 0.9
Sensex	58,840	59,462	- 1.0
Nifty Midcap	31,460	30,806	+ 2.1
BSE Small Cap	29,199	27,905	+ 4.6
			EAPSTHEK

Global Markets YTD Performance 3

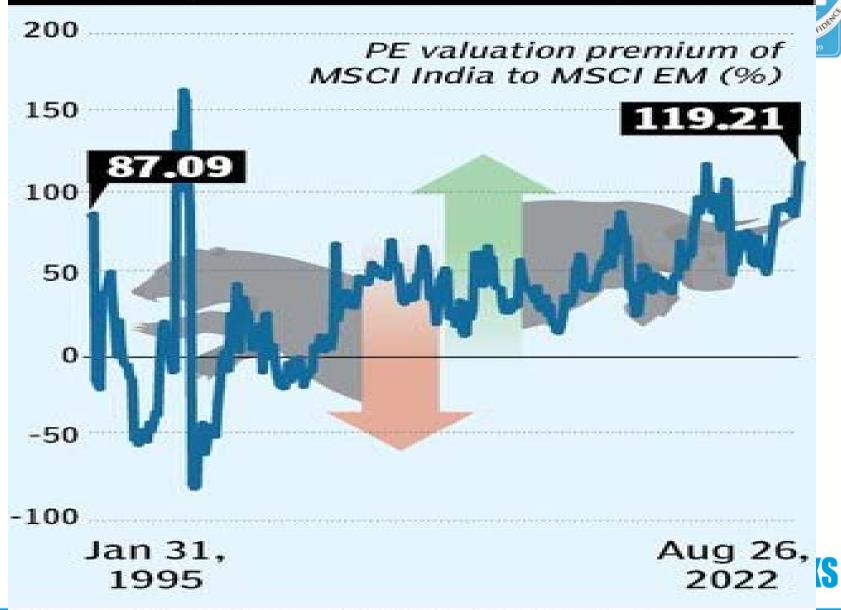


Markets	% Change
Nasdaq	- 26
Germany Dax	-18
Hang Seng	-18
Dow Jones	-14
France	-13
China Shanghai	- 12
Brazil	+ 4
India	+ 2
Indonesia	+ 10

Will Decoupling Theory Work This Time?

- Our markets are outperforming global markets
- Growth relatively looks better
- Markets at huge valuations premium
- Liquidity chases growth

Indian equities twice as expensive to EM peers



Source: Bloomberg PE: Price to Earnings

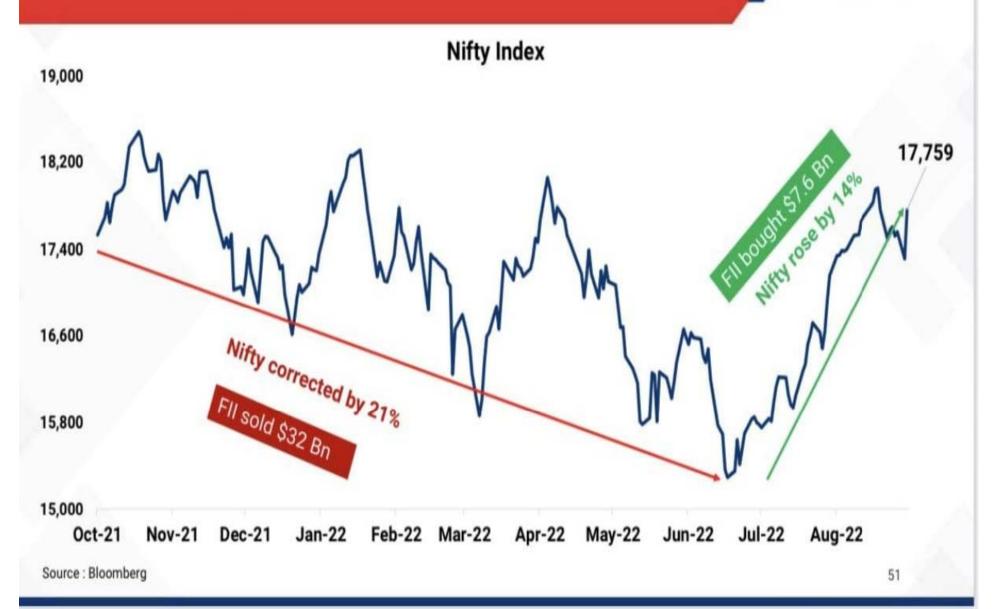
Premium Valuations



- Premium valuations spreading to broader market
- Typical bull market action
- Stocks moving on narratives and stories
- Retail euphoria still lagging

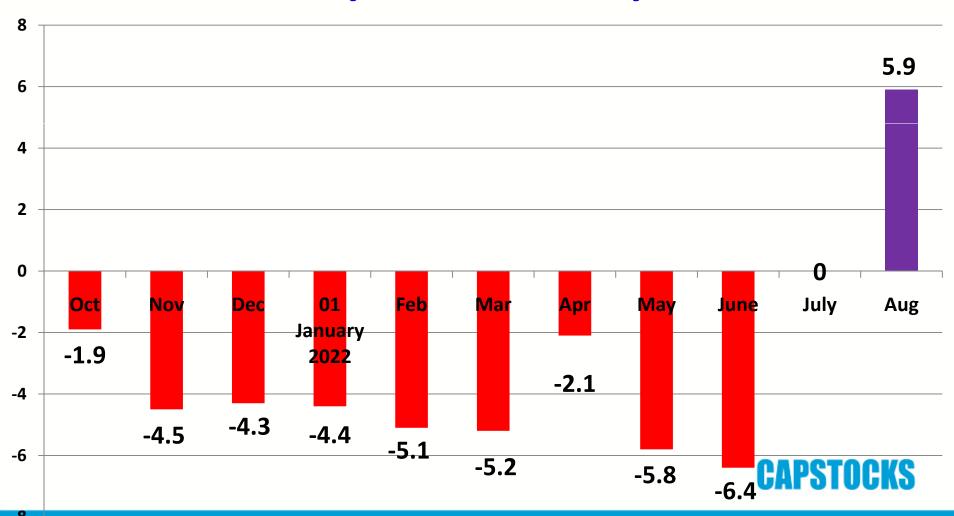
Cost of Exiting India Is Very High





CAPSTOCKS 32 OUT ON THE CONTINUES SINCE 1989

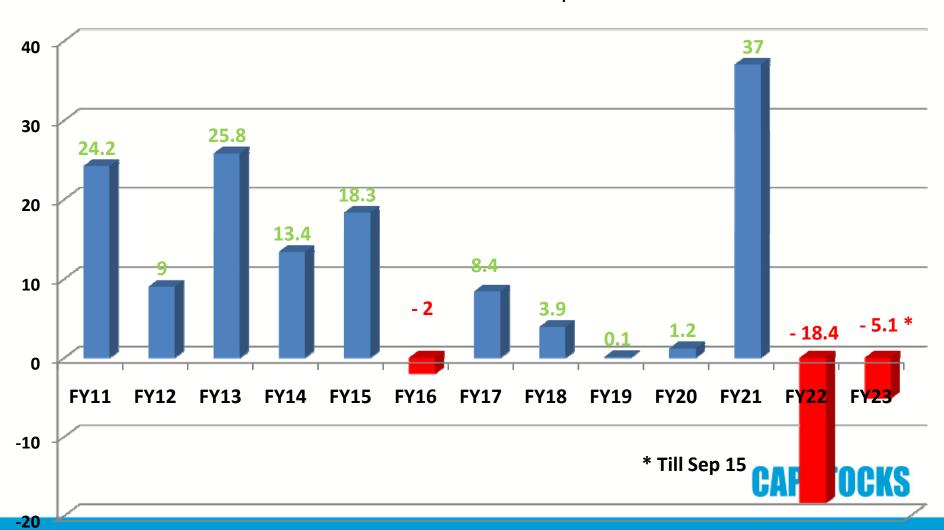
FPI Secondary Market Activity in US \$ Bn



FII Activity



FPI Flows in US Bn \$



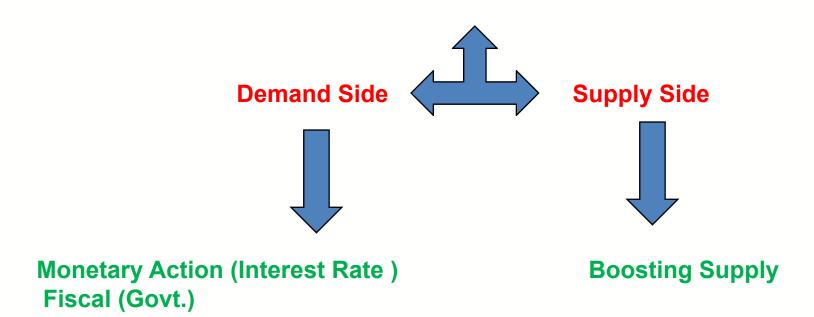
US Fed – Very Hawkish



- Hawkish comments continues from US Fed. To hike rate by 75 bps on Sep 21
- Priority is to reduce inflation at expense of "some pain" in economy
- US Jobs market still very buoyant

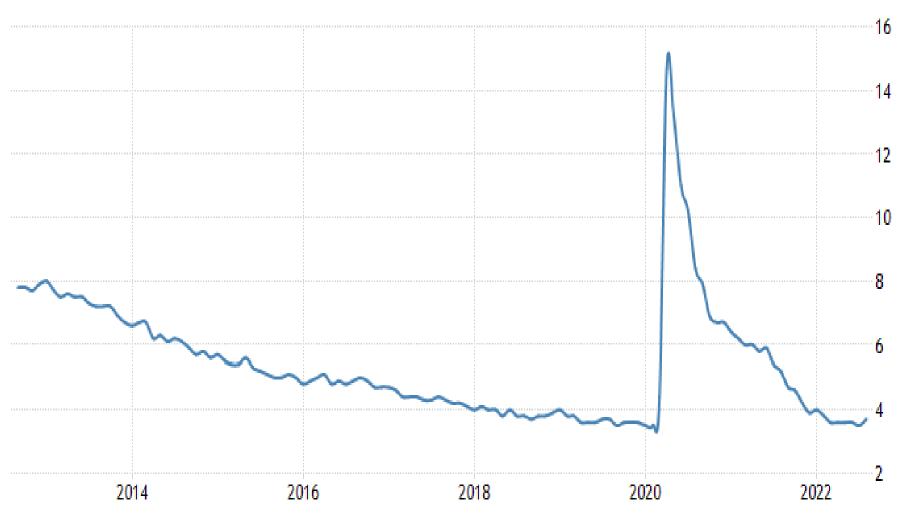


High Inflation



US Unemployment Rate





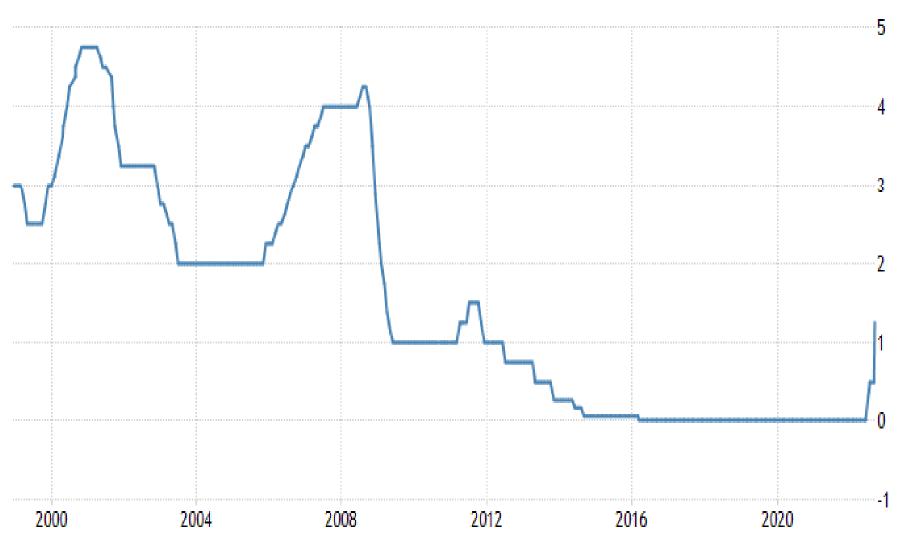
Europe Energy Crisis



- Euro Zone Natural gas prices skyrockets due to supply disruption from Russia
- Energy intensive industries like chemicals, paper are becoming unviable to run
- Power cost surge for domestic users too

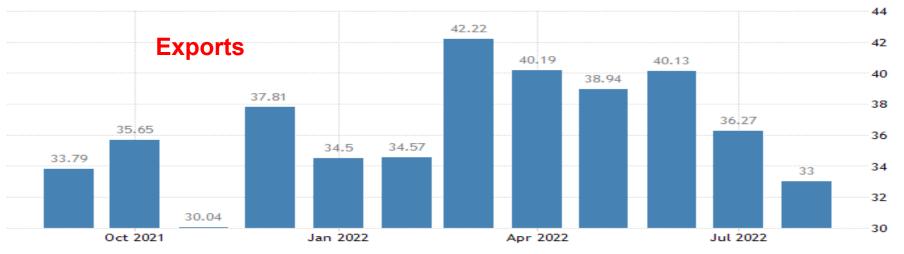
ECB Rate



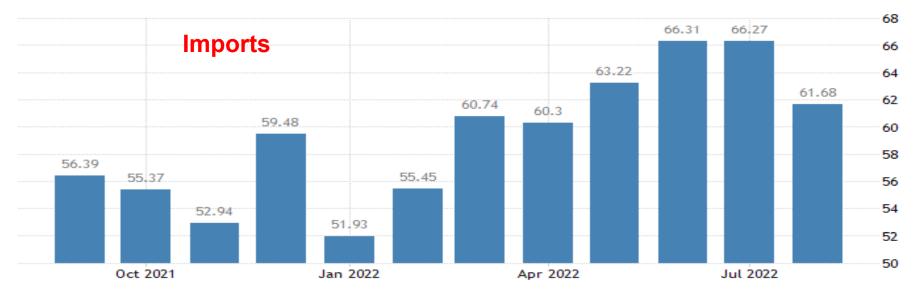


Exports Slows





TRADINGECONOMICS.COM | MINISTRY OF COMMERCE AND INDUSTRY, INDIA



TRADINGECONOMICS.COM | MINISTRY OF COMMERCE AND INDUSTRY, INDIA

Monsoon Update



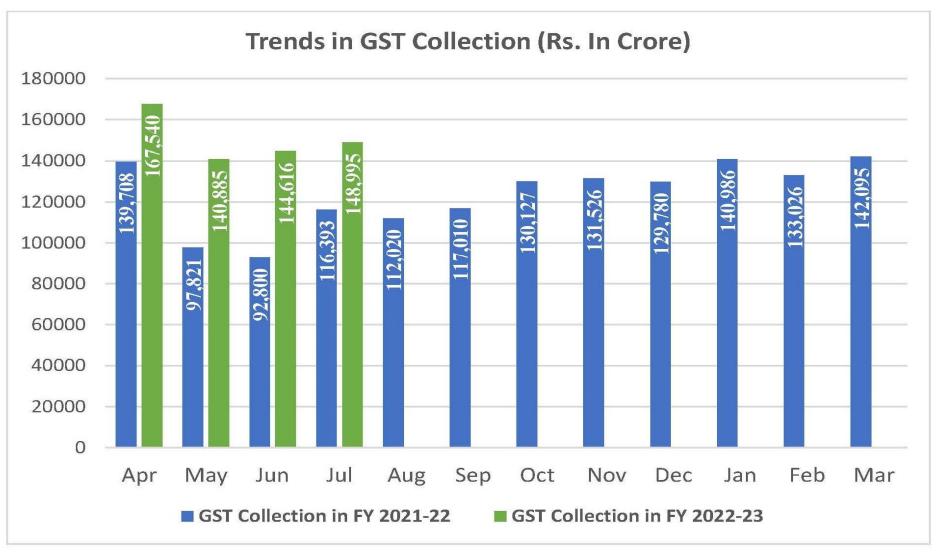
- Overall good Rainfall received
- Four consecutive year of good monsoon
- IMD forecast good rainfall in rest of September

Seasonal Rainfall (in mm) since 01 June 2022 till 15 September, 2022

Region	Actual	Normal	% Departure from Long Period Average
EAST & NORTHEAST INDIA	1026.5	1233.9	-17%
NORTHWEST INDIA	517.5	552.5	-6%
CENTRAL INDIA	1079.9	906.8	+19%
SOUTH PENINSULA INDIA	834.4	631.5	+32%
COUNTRY AS A WHOLE	850.2	795.9	+7%

Strong Tax Collection



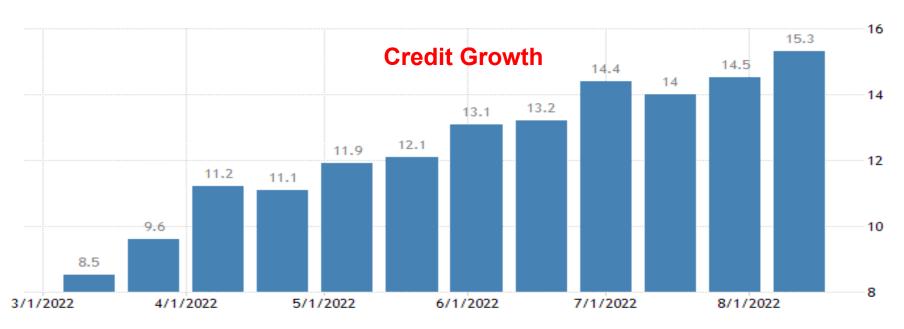


Crude Below \$100



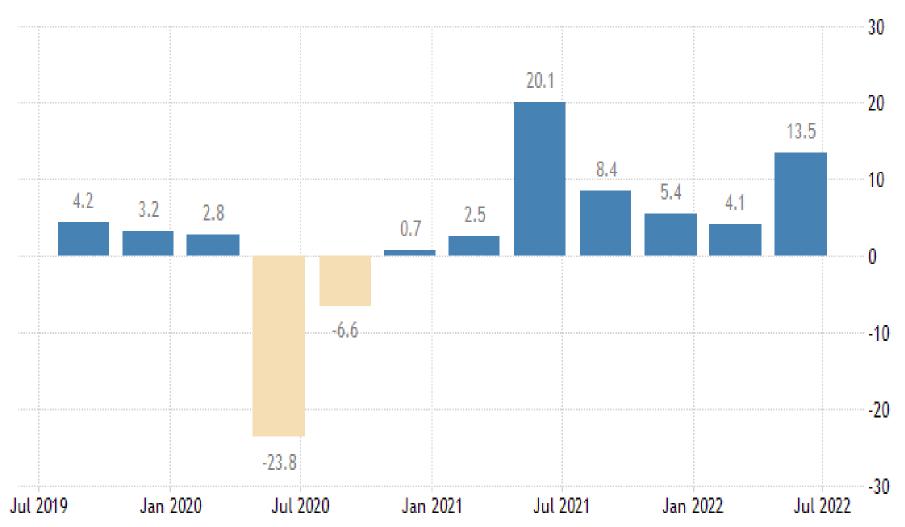


TRADINGECONOMICS.COM | RESERVE BANK OF INDIA



Domestic GDP Growth



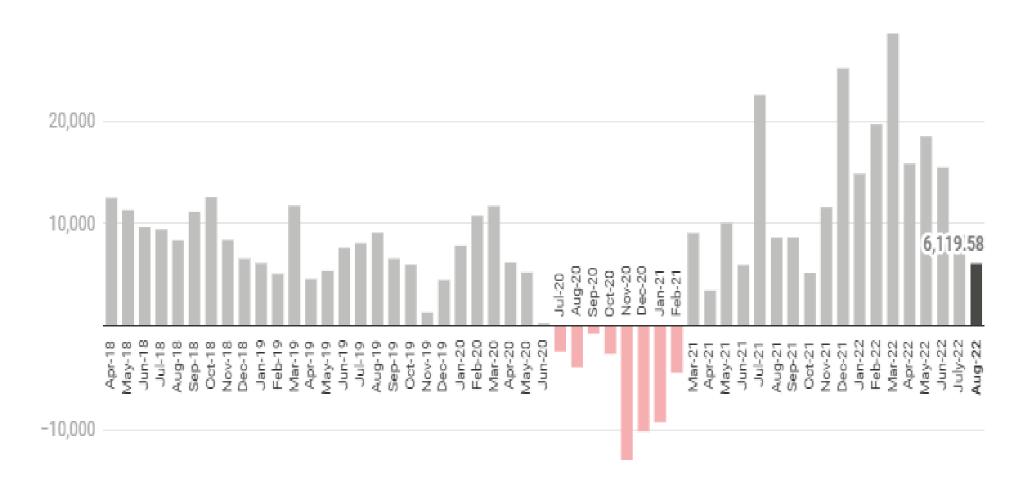


Equity Mutual Fund Flows



Net Equity Inflows

(Rs crore)



Theme To Focus



- With central elections to be held in 2024, Govt may focus on spending more money on infra
- Infra spending will have multiplier effect on economy
- Spending will be visible to public as assets are created
- L&T will be our top bet





- Lot of individual stocks and sectors going up on euphoria
- Buy where conviction is there
- Don't mix trading and investment calls

Events To Watch



- Geopolitical events
- FII Flows
- US Fed meeting on Sep 21



Thank You